Article Review Report



How to Write Articles-

Here are a few basic steps to take to craft an interesting, informative article.

Method 1 of 3: Come Up With An Idea

1.Get to know your audience. Decide who you need to write for before proceeding with planning or writing an article. Identify the needs of your readership. What do your readers need to know? How does your own knowledge matchup against the information they need? This will be the easiest way for you to find a topic to write about

2.Be unique. If you are writing an article about something that other people are also writing about, try to be unique in how you approach the material

3.Be passionate. You should care about the topic you choose to write about. Your enthusiasm will show in your writing and it will be much more engaging for your readers

Method 2 of 3: Research Your Idea

1.Learn the basics. Get the general explanation of whatever you are trying to write about. This will give you a basic framework for what to look for as you research.

2. Find reliable sources. Now that you know what to look for, research your topic. You can use the internet, a library, conduct interviews, watch documentaries, or whatever you feel is appropriate to teach you everything you need to know about your topic. Be an expert!

3.Get different types of material. During your research, look for material that isn't text. This can be used or altered to add to your article. Method 3 of 3: Write Your Article

1.Decide your length. Does this article have a word count? Do you need to fill a certain number of pages? Consider what type of content you're writing about and how much space that can fill, as well as how much needs to be written in order to cover the topic adequately, before proceeding with writing your article.


2.Outline your article. Before you begin formal writing, you will want to outline your article.

3.Edit your work. Before you submit your work, you will want to do some editing and revision. If time allows, wait for a day or two before editing

4.Respect the rights of other writers. If you are using information from an external source, be sure to cite the source at the bottom of the article.

5.Submit your work. When you've finished, submit your work in the appropriate manner.

Contact Us: Laxmi Book Publication 258/34m Raviwar Peth, Solapur-413005 India Contact: +91-217-2372010/9595-359-435 e-Mail: ayisrj2011@gmail.com Website: www.isrj.net		Authorized Signature	
		Rajani Kota Review Editor	
	Happy Writing		



Received : 15th Dec. 2014,

Vol : IV Issue : VII, January - 2015 माण-खटाव तालुक्यातील पाणी प्रश्न : आर्थिक आणि सामाजिक परिस्थिती



==::Your article is deposited in::=					DRJI (India)
GO ARTICLE (United States)	DOAJ (Sweden)	ZOTERO (United States)	GOOGLE SCHOLAR (United States)	CITULIKE (United States)	MY NET RESEARCH (United States)
DIGG (United States)	MENDALEY (United Kingdom)	DELECIOUS (United States)	FIGSHARE (United States)	ENDNOTE (Ireland)	Easybib.Com (United States)

Correspondence to,

सूर्यवंशी एस. आर. , काळेल एन. एस. संहाय्यक प्राध्यापक , रयत शिक्षण संस्थेचे, धनंजयराव गाडगीळ वाणिज्य महाविद्यालय, सातारा.



Golden Research Thoughts

International Recognition Multidisciplinary Research Journal **DOI Prefix : 10.9780 ISSN 2231-5063** Impact Factor : 2.2052 (UIF)


ORIGINAL ARTICLE

Published:1stJan, 2015



Your Article QR Code

See your article on Mobil



ABSTRACT:

दुष्काळी भागाचा पाण्याचा प्रश्न कायमस्वरूपी सोडविणे हा शासनाचा भविष्यातील अजेंडा असला पाहिजे, दुष्काळी भागातील गावांच्या भौगोलीक रँचनेचा संशोधनात्मक पध्दतीने अभ्यास करून त्या ठिकाणी जलकांती करणे आवश्यक आहे. सिमेंट बंधारे, मातीचे बंधारे, शेततळी, बांधबंधीस्ती इत्यादी अनेक प्रकारची कामे करणे आवश्यक आहे.

Abstract Report: सारांश हा वाचनीय व वेधनीय आहे.

INTRODUCTION:

माण तालुक्यातील जास्तीत जास्त लोकसंख्या ही ऊसतोडणी मजुर असून त्यांच्या हाताला काम कसे मिळेल यादृष्टीने प्रयत्न होणे आवश्यक आहे. सातारा जिल्हयातील माण–खटाव हा भाग कायमस्वरूपी दुष्काळग्रस्त भाग असताना देखील त्याकडे जेवढे लक्ष दयायला हवे आहे तेवढे लक्ष दिले गेलेले नाही त्यामुळे, तेथील भागाचा विकास झालेला दिसत नाही.

Introduction Report: शोधनिबंध हा एकप्रकारे ज्ञानात भर टाकणारी आहे.

METHODS & MATERIALS:

Must add methods and materials in your article.

Methods & Materials Report: Methods & Materials used to per research topic.

RESULT:

Must add result in your article.

Result Report: Results are as per aims and objective and useful to further research.

CONCLUSION: Must add Conclusion in your article.

Conclusion Report: Thus, the research have wider scope for new academician and research scholars.

REFERENCES: Must add Reference in your article.

Reference Report: Must add otherwise it will not consider as article.

RECOMMENDATIONS:

Abstract Report: Introduce New Regular For Content & Communication.

SUMMARY OF ARTICLE:

	Very	High	Average	Low	Very Low
1. Interest of the topic to the readers	\checkmark				
2. Originally & Novelty of the ideas		\checkmark			
3. Importance of the proposed ideas	\checkmark				
4. Timelines			\checkmark		
5. Sufficient information to support the assertions made & conclusion drawn	-				
6. Quality of writing(Organization, Clarity, Accuracy Grammer)		\checkmark			
7. References & Citation(Up-to-date, Appropriate Sufficient)			✓		

Future Research Suggestions





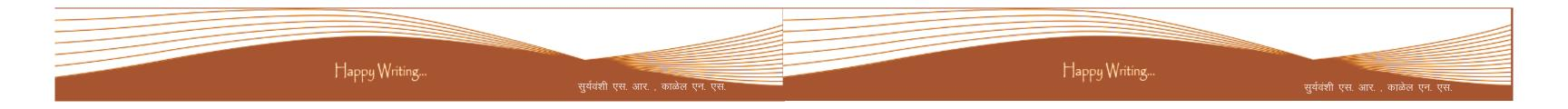






Future Research Planning :

1. Career For Faculty (http://academicprofile.org/Professor/CareerForFaculty.aspx) 2. Academic Plan (http://academicprofile.org/Professor/AcademicPlan.aspx) 3. Regarding Professor Promotion (http://academicprofile.org/Professor/regardingPromotion.aspx) 4. Fellowship for Post Doctoral (http://academicprofile.org/Professor/FellowshipForPD.aspx) 5. Online Course on Research (http://onlineresearch.in/Default.aspx)





This Article can expand further research for MINOR/MAJOR Research Project at UGC

